DATA SHEET



MPO EZ-WAY CONNECTOR 752 and 753 Series



The MPO EZ-Way[™] Connector from SENKO is a versatile and high-performance solution designed for the most demanding data transmission environments. Fully compatible with all industry-standard MPO connectors, this connector ensures seamless integration with existing systems. Its innovative push-pull boot design allows for quick and effortless patching and removal, even in the densest environments. Optimized for 800G dual belly-to-belly type transceivers, the MPO EZ-Way[™] Connector supports high data rate applications with ease. It boasts industry-leading optical performance, achieving a maximum insertion loss of just 0.35 dB for Single Mode Premium Low Loss when used as a mated connection with other MPO EZ-Way[™] connectors or leading brand connectors. Available in 12f and 24f variants with a center key, and 16f and 32f variants with an offset key, this connector is ideal for both the Enterprise market and the rapidly evolving Hyperscale market.

FEATURES

- · Push-pull boot
- · Lowest insertion loss on the market
- · High density and compact size
- 12/24 fiber center key
- 16/32 fiber offset key
- Multiple variants available for your application needs
- Free floating ferrule

APPLICATIONS

- Artificial intelligence (AI)
- · Data center
- FTTx
- Cloud computing
- Broadcasting
- · Medical imaging
- High performance computing (HPC)

KEY BENEFITS

- QSFP DD Footprint
- ✓ Push pull boot for EZ insertion/extraction
- Lowest Insertion Loss on the Market
- Durability
- Precision metal guide pins

Mechanical Data

	Value
Durability	500 matings per TIA-568.3
Fiber Count	Up to 32 fiberes
Cable Suitability	3.0 mm round fiber

Optical Data

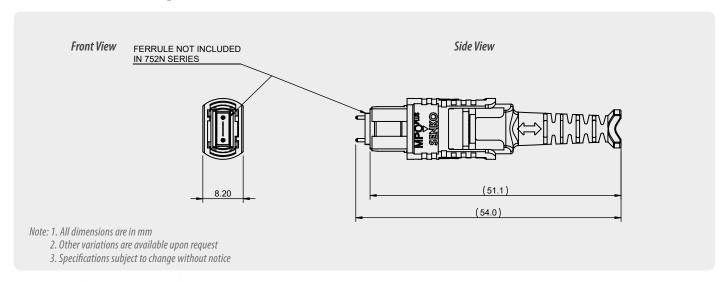
	Singlemode APC		Multimode	
			MM	
	Low Loss	Standard	Low Loss	Standard
Typical Insertion Loss (dB)* 12-fiber	0.10	0.20	0.08	0.10
Max. Insertion Loss (dB)* 12-fiber	0.25	0.70	0.25	0.50
Typical Insertion Loss (dB)* 24-fiber	0.15	0.25	0.15	0.20
Max. Insertion Loss (dB)* 24-fiber	0.35	1.00	0.35	0.50
Typical Insertion Loss dB)* 16-fiber	0.15	N/A	0.15	0.20
Max. Insertion Loss (dB)* 16-fiber	0.35	N/A	0.35	0.60
Typical Insertion Loss (dB)*32-fiber	N/A	N/A	N/A	0.25
Max. Insertion Loss (dB)*32-fiber	N/A	N/A	N/A	0.60
Typical Return Loss (dB)*	≥60		≥25	

^{*} Based on master grade jumper to low loss random mating test

Environmental Data

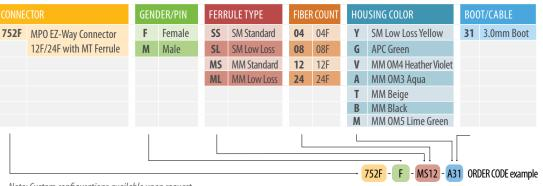
	Value
Operating Temperature	-40°C to +75°C
RoHS Compliance	Yes
REACH Compliance	Yes

Connector Drawing - 752 Series



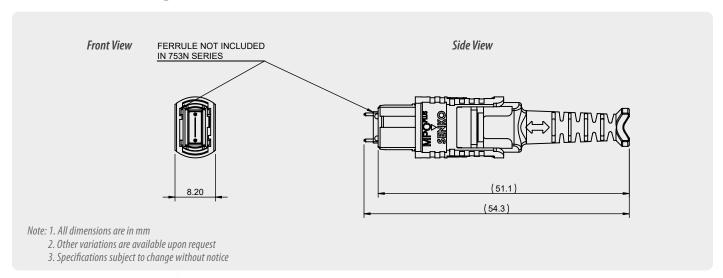
ORDERING





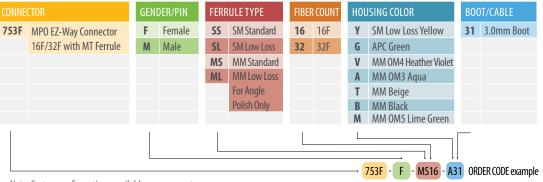
Note: Custom configurations available upon request

Connector Drawing - 753 Series



ORDERING





Note: Custom configurations available upon request

Accessories



Accessories - Cleaning



Accessories - Interferometry

SUMIX Manta W+ Inspection Scope

PN: SMX-Manta-W+



- Inspects 12 fiber in 2.6 seconds, 24 fiber in 4.5 seconds
- 0.5µm defect detection
- Inspection tips for MPO, CS, SN, LC available

SMX Manta W+ MPO Polarity and Continuity Module

PN: MPO Verifier



- Works for 8, 12, 24, 48 and 16, 32 fiber MPO
- Auto test and analysis

SUMIX Max QM+ Inspection Scope PN: MAX-Quantum



- Inspects 12 fiber in 2.6 seconds, 24 fiber in 4.5 seconds
- 0.5µm defect detection

SMX Manta W+ Benchtop Holder

PN: MNT-W-Stand







sales@senko.com 1-858-623-3300 senko.com/contact